2N2904 2N2904A 2N2905 2N2905A

PNP SILICON TRANSISTORS



www.centralsemi.com


DESCRIPTION:

The CENTRAL SEMICONDUCTOR 2N2904, 2N2905 series types are PNP silicon transistors manufactured by the epitaxial planar process, designed for small signal, general purpose and switching applications.

2N2904A

MARKING: FULL PART NUMBER

2N2904



	;	SYMBOL	2N2	905 2	N2905A	UNITS
Collector	-Base Voltage	V_{CBO}	6		60	V
Collector	-Emitter Voltage	V_{CEO}	4	0	60	V
Emitter-E	Base Voltage	V_{EBO}		5.0		V
Continuo	us Collector Current	I_{C}		0.6		Α
Power Di	issipation	P_{D}		0.8		W
Power Di	issipation (T _C =25°C)	P_{D}		3.0		W
Operating and Storage Junction Temperature		T_J , T_{stg}	-65 to +200		°C	
		2N29			904A	
SYMBOL	ICAL CHARACTERISTICS: (T _A =25°C) TEST CONDITIONS	2N29 MIN	905 MAX	2N2 MIN	905A MAX	UNITS
ICBO	V _{CB} =50V	-	20	-	10	nA
ICEV	V _{CF} =30V, VEB=0.5V	_	_	_	50	nA
BV _{CBO}	I _C =10μA	60	-	60	-	V
BVCEO	I _C =10mA	40	-	60	-	V
BVEBO	I _F =10μA	5.0	-	5.0	_	V
V _{CE(SA}	T) I _C =150mA, I _B =15mA	-	0.4	-	0.4	V
V _{CE(SA}	T) I _C =500mA, I _B =50mA	-	1.6	-	1.6	V
V _{BE} (SA)	r) I _C =150mA, I _B =15mA	-	1.3	-	1.3	V
V _{BE} (SA)	., -	-	2.6	-	2.6	V
DL(O/ t)	., 5	2N2904 2N2905				
			2N2904A		905A	
	\\	MIN	MAX	MIN	MAX	
h _{FE}	V _{CE} =10V, I _C =100μA (2N2904, 2N2905)	20	-	35	-	
hFE	V _{CE} =10V, I _C =100μA (2N2904A, 2N2905A)		-	75	-	
hFE	V _{CE} =10V, I _C =1.0mA (2N2904, 2N2905)	25	-	50	-	
hFE	V _{CE} =10V, I _C =1.0mA (2N2904A, 2N2905A)		-	100	-	
hFE	V _{CE} =10V, I _C =10mA (2N2904, 2N2905)	35	-	75	-	
hFE	V _{CE} =10V, I _C =10mA (2N2904A, 2N2905A)	40	-	100	-	
h_{FE}	V _{CE} =10V, I _C =150mA	40	120	100	300	
hFE	V _{CE} =10V, I _C =500mA (2N2904, 2N2905)	20	-	30	-	
hFE	V _{CE} =10V, I _C =500mA (2N2904A, 2N2905A	40	-	50	-	
						R2 (6-Ap

R2 (6-April 2015)

2N2904 2N2904A 2N2905 2N2905A

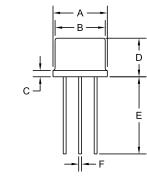


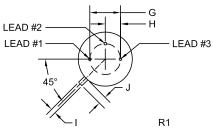


$\textbf{ELECTRICAL CHARACTERISTICS - Continued:} \ (T_{\mbox{\scriptsize A}} = 25^{\circ}\mbox{C unless otherwise noted})$

SYMBOL	TEST CONDITIONS	MIN	MAX	UNITS
fT	V_{CE} =20V, I_{C} =50mA, f=100MHz	200		MHz
C_{ob}	V _{CB} =10V, f=100kHz		8.0	pF
ton	V_{CC} =30V, I_C =150mA, I_B =15mA		45	ns
^t off	V_{CC} =6.0V, I_{C} =150mA, I_{B1} = I_{B2} =15mA		180	ns

TO-39 CASE - MECHANICAL OUTLINE





DIMENSIONS								
	INCHES		MILLIMETERS					
SYMBOL	MIN	MAX	MIN	MAX				
A (DIA)	0.335	0.370	8.51	9.40				
B (DIA)	0.315	0.335	8.00	8.51				
С	-	0.040	-	1.02				
D	0.240	0.260	6.10	6.60				
E	0.500	-	12.70	-				
F (DIA)	0.016	0.021	0.41	0.53				
G (DIA)	0.200		5.08					
Н	0.100		2.54					
I	0.028	0.034	0.71	0.86				
J	0.029	0.045	0.74	1.14				

TO-39 (REV: R1)

LEAD CODE:

- 1) Emitter
- 2) Base
- 3) Collector

MARKING: FULL PART NUMBER

OUTSTANDING SUPPORT AND SUPERIOR SERVICES



PRODUCT SUPPORT

Central's operations team provides the highest level of support to insure product is delivered on-time.

- Supply management (Customer portals)
- · Inventory bonding
- · Consolidated shipping options

- · Custom bar coding for shipments
- · Custom product packing

DESIGNER SUPPORT/SERVICES

Central's applications engineering team is ready to discuss your design challenges. Just ask.

- Free guick ship samples (2nd day air)
- Online technical data and parametric search
- SPICE models
- · Custom electrical curves
- · Environmental regulation compliance
- · Customer specific screening
- · Up-screening capabilities

- Special wafer diffusions
- PbSn plating options
- Package details
- Application notes
- · Application and design sample kits
- Custom product and package development

REQUESTING PRODUCT PLATING

- 1. If requesting Tin/Lead plated devices, add the suffix "TIN/LEAD" to the part number when ordering (example: 2N2222A TIN/LEAD).
- 2. If requesting Lead (Pb) Free plated devices, add the suffix "PBFREE" to the part number when ordering (example: 2N2222A PBFREE).

CONTACT US

Corporate Headquarters & Customer Support Team

Central Semiconductor Corp. 145 Adams Avenue Hauppauge, NY 11788 USA

Main Tel: (631) 435-1110 Main Fax: (631) 435-1824

Support Team Fax: (631) 435-3388

www.centralsemi.com

Worldwide Field Representatives: www.centralsemi.com/wwreps

Worldwide Distributors:

www.centralsemi.com/wwdistributors

For the latest version of Central Semiconductor's **LIMITATIONS AND DAMAGES DISCLAIMER**, which is part of Central's Standard Terms and Conditions of sale, visit: www.centralsemi.com/terms

www.centralsemi.com (001)

Mouser Electronics

Authorized Distributor

Click to View Pricing, Inventory, Delivery & Lifecycle Information:

Central Semiconductor: 2N3036 2N2904A 2N2905A